

#### Kit Contents

Description	Part No	Pcs
Top cap assembly		2
Pre-load tube 31.8x1.5x102	60062-11	2
Spring 35.6/485/6.0 N/mm	68025-60	2
Sticker Öhlins	01185-01	2
Sticker Öhlins	01185-04	2
Sticker Öhlins	00192-01	2

## Note!

Before installing this product, check the contents of the kit. If anything is missing, please contact an Öhlins dealer.

### Warning!

Öhlins cannot be held responsible for any personal injury or damage that may occur after installing the Öhlins spring kit. We strongly recommend to let an Öhlins authorized service center to install this kit.

### Warning!

After you have installed this product, take a test ride at low speed to be sure that your vehicle has maintained stability.

Please note that this image is a general representation of the product and may differ slightly from your product.

### Note!

Please note that during storage and transportation, especially at high ambient temperature, some of the oil and grease used for assembling may leak and stain the packaging. This is in no way detrimental to the product, wipe off the excessive oil/grease with a cloth.

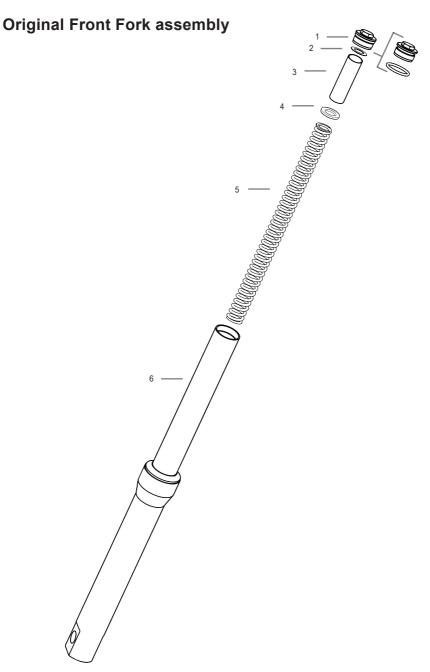
Fork Spring Kit for Royal Enfield Himalayan.

FSK 144

### **Mounting Instructions**

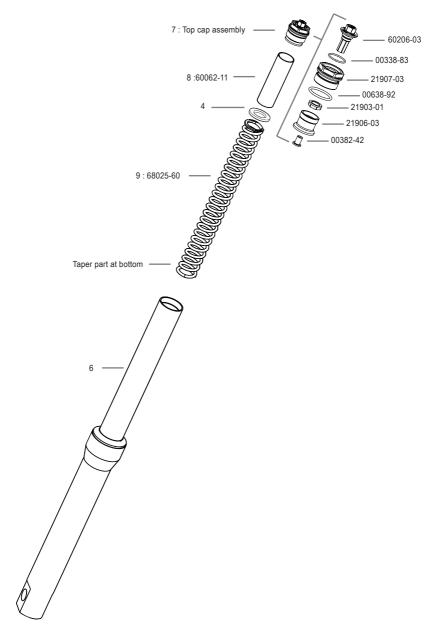


# **MOUNTING INSTRUCTIONS**



### **MOUNTING INSTRUCTIONS**

# Öhlins Front Fork kit assembly



### MOUNTING INSTRUCTIONS

### Congratulations!

With this purchase you have made a clear statement. This high performance Front Fork spring kit from Öhlins is nothing but pure racing breed which means that you have taken one more step to eliminate luck on your motorcycle.

The balance between your Front Fork and rear suspension will sharpen up and the performance of your Front Fork will improve. 40 years of racing experience is now a crucial part of your riding experience.

### Note!

Öhlins FSK 144 gives the possibility to adjust the spring preload -5/+10mm from standard preload (12mm).

> Every complete turn equals 1mm adjustment

### Note!

Öhlins FSK 144 spring 68025-60 rate is 6.0 N/mm

### Recommended oil

We recommended to use Öhlins high performance Front Fork fluid 01314-01.

#### Recommended oil level

220 mm.

### Note!

The measurement of oil level is taken from the top of the inner tube (6) to the oil surface.

- > The fork leg need to be in vertical position
- > The fork need to be fully compressed
- > The fork must be without the spring and the preload tube

### Note!

During the installation of the fork damping kit, please be sure to don't loose the standard washer (4).

Ohlins products are subject to continuous improvement and development, therefore, although these instructions include the most up-to-date information available at the time of printing, minor updates may occur. To find the latest information contact an Öhlins distributor. Please contact Öhlins if you have any questions regarding the contents in this document.

Öhlins Asia Co. Ltd 700/937 Moo5, Tambol Nongkhaga, Amphur Phantong, Chonburi Province 20160 Thailand

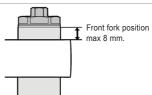
#### How to install

- 1.Put the motorcycle on a work stand so that the front wheel barely touches the ground. Make sure the motorcycle is in a stable position.
- 2. Release the top tripleclamp screws.
- 2.1 Loosen but don't remove, the front fork top caps(1).
- 2.2 Uninstall both fork legs from the motorcycle.
- 3.Remove the original top cap (1), washer (2), Pre-load tube (3), washer (4), and Spring (5)
- 4. Purge all the oil from both fork legs.
- 5.Fill the Öhlins oil at the recommended oil level.
- 6.Insert the Öhlins spring (9), washer (4) and Öhlins Pre-load tube (8)
- 7.Install the Öhlins Top cap assembly. Tighten the top cap at torque value ~10N/mm.
  - 8. Reinstall both fork legs.

### Note!

The front fork position may be adjusted up to 8 mm from the tripple clamp top in order to tune the motorcycle handling according to your riding preferences.

When adjusting the fork position ensure there are no interferences with aftermarket accessories installed on the motorcycle.



Part no. MI\_FSK144\_EN\_0 Issued 2019-05-30



unauthorized use without the written permission of Öhlins Racing AB is prohibited.

© Öhlins Asia Co. Ltd. All rights reserved. Any reprinting or